

# Kentucky Health Information Exchange (KHIE)

# Vaccine Preventable Diseases Case Reports: Smallpox

Quick Reference Guide

April 2024

# Vaccine Preventable Diseases Case Report: Smallpox Quick Reference Guide



#### **Copyright Notice**

© 2024 Deloitte. All rights reserved.

#### **Trademarks**

"Deloitte," the Deloitte logo, and certain product names that appear in this document (collectively, the "Deloitte Marks"), are trademarks or registered trademarks of entities within the Deloitte Network. The "Deloitte Network" refers to Deloitte Touche Tohmatsu Limited (DTTL), the member firms of DTTL, and their related entities. Except as expressly authorized in writing by the relevant trademark owner, you shall not use any Deloitte Marks either alone or in combination with other words or design elements, including, in any press release, advertisement, or other promotional or marketing material or media, whether in written, oral, electronic, visual, or any other form. Other product names mentioned in this document may be trademarks or registered trademarks of other parties. References to other parties' trademarks in this document are for identification purposes only and do not indicate that such parties have approved this document or any of its contents. This document does not grant you any right to use the trademarks of other parties.

#### **Illustrations**

Illustrations contained herein are intended for example purposes only. The patients and providers depicted in these examples are fictitious. Any similarity to actual patients or providers is purely coincidental. Screenshots contained in this document may differ from the current version of the HealthInteractive asset.

#### **Deloitte**

Deloitte refers to one or more of Deloitte Touche Tohmatsu Limited, a UK private company limited by guarantee ("DTTL"), its network of member firms, and their related entities. DTTL and each of its member firms are legally separate and independent entities. DTTL (also referred to as "Deloitte Global") does not provide services to clients. In the United States, Deloitte refers to one or more of the US member firms of DTTL, their related entities that operate using the "Deloitte" name in the United States and their respective affiliates. Certain services may not be available to attest clients under the rules and regulations of public accounting. Please see <a href="www.deloitte.com/about">www.deloitte.com/about</a> to learn more about our global network of member firms.

#### Vaccine Preventable Diseases Case Report: Smallpox Quick Reference Guide



## **Document Control Information**

### **Document Information**

Document Name	Vaccine Preventable Diseases Case Reports: Smallpox Quick Reference Guide	
Project Name	KHIE	
Client	Kentucky Cabinet for Health and Family Services	
Document Author	Deloitte Consulting	
Document Version	1.0	
Document Status	Final Draft	
Date Released	04/08/2024	

# **Document Edit History**

Version	Date	Additions/Modifications	Prepared/Revised by
0.1	04/02/2024	Initial Draft	Deloitte Consulting
0.2	04/03/2024	Revised Draft per KHIE Review	KHIE/Deloitte Consulting
1.0	04/08/2024	Final Draft per KHIE Review	KHIE/Deloitte Consulting

#### Vaccine Preventable Diseases Case Report: Smallpox Quick Reference Guide



## **Table of Contents**

1	Introduction	4
	Overview	4
	Supported Web Browsers	
	Mobile Device Considerations	
	Accessing the ePartnerViewer	5
2	Applicable Symptoms	6
3	Technical Support	11
	Toll-Free Telephone Support	
	Email Support	11

#### Vaccine Preventable Diseases Case Report: Smallpox Quick Reference Guide



#### 1 Introduction

#### Overview

This training manual covers the unique functionalities for the Smallpox condition in the Vaccine Preventable Diseases eICR Form in the ePartnerViewer. The Smallpox condition contains unique lesion-related fields on the **Applicable Symptoms** screen. By default, all other Vaccine Preventable Disease conditions will not have the lesion-related fields. All other screens for the Smallpox condition follow the generic workflow for the Vaccine Preventable Diseases Case Report. For specific information about the Vaccine Preventable Diseases Case Report, please review the **Direct Data Entry for Case Reports: Vaccine Preventable Diseases User Guide**.

Users with the *Manual Case Reporter* role can submit case reports from the ePartnerViewer by completing an online case report. The process generates a manual electronic initial case report (elCR) which is routed to the Kentucky Department for Public Health (KDPH). All examples and screenshots used in this guide are simulated with mock data; no Protected Health Information (PHI) is present.

**Please Note:** All screenshots shown throughout this document reflect how Users would interact with the ePartnerViewer while using a desktop or tablet device. While core functionality remains the same across multiple devices, interface components may vary in presentation.

#### **Supported Web Browsers**

Users must access the ePartnerViewer with a supported web browser. The ePartnerViewer is configured to support the following modern browsers on desktop, tablet, and mobile devices:

Desktop Browser Version	Mobile Browser Version			
Microsoft Edge				
Version 44+	on 44+ Version 40+			
Google Chrome				
Version 70+	Version 70+			
Mozilla Firefox				
Version 48+	Version 48+			
Apple Safari				
Version 9+	iOS 11+			

**Please Note:** The ePartnerViewer does <u>not</u> support Microsoft Internet Explorer. To access the ePartnerViewer, Users must use a modern browser such as Google Chrome, Microsoft Edge, Apple Safari, or Mozilla Firefox.

# Vaccine Preventable Diseases Case Report: Smallpox Quick Reference Guide



#### **Mobile Device Considerations**

The ePartnerViewer is based on responsive design. This means it renders in the best format based on the user's device size. Responsive design applies to mobile, tablet, and desktop devices. Tablet devices in landscape display mode are considered desktop.

#### Accessing the ePartnerViewer

To access the ePartnerViewer, Users must meet the following specifications:

- 1. Users must be part of an organization with a signed Participation Agreement with KHIE.
- 2. Users are required to have a Kentucky Online Gateway (KOG) account.
- 3. Users are required to complete Multi-Factor Authentication (MFA).

**Please Note**: For specific information about creating a Kentucky Online Gateway (KOG) account and how to complete MFA, please review the <u>ePartnerViewer Login: Kentucky Online Gateway</u> (KOG) and Okta Verify Multi-Factor Authentication (MFA) User Guide.

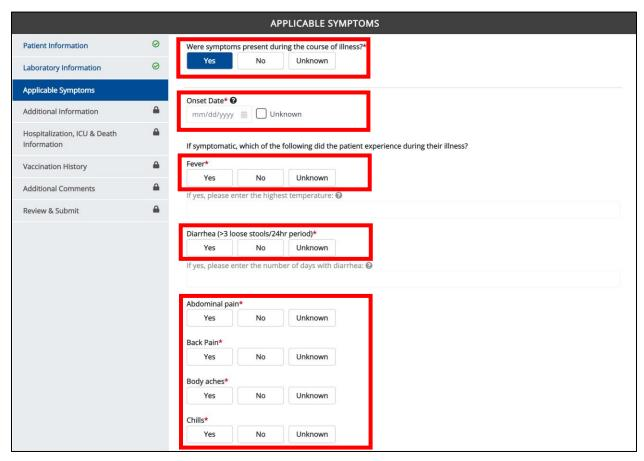


# 2 Applicable Symptoms

1. On the **Applicable Symptoms** screen, select the appropriate answer for the conditional question at the top: *Were symptoms present during the course of illness*?



2. If **Yes** is selected for the conditional question, the subsequent fields on the screen are enabled.

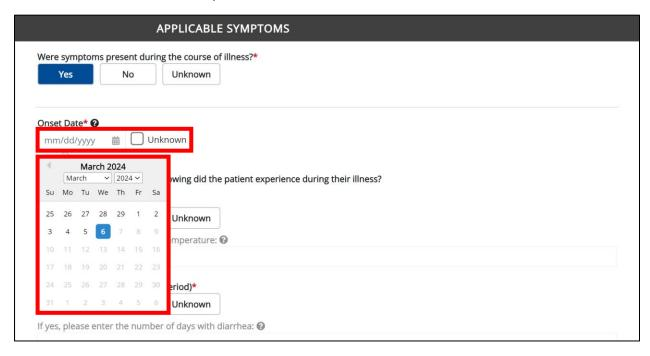


**Please Note:** If **No** is selected for the conditional question, all subsequent symptom fields are disabled and marked with **No**. If **Unknown** is selected for the conditional question, all subsequent symptom fields are disabled and marked as **Unknown**.

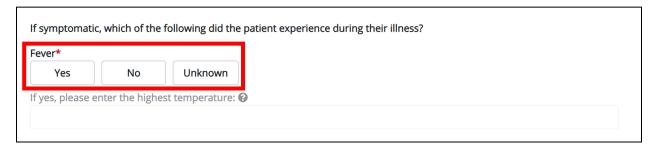
#### Vaccine Preventable Diseases Case Report: Smallpox Quick Reference Guide



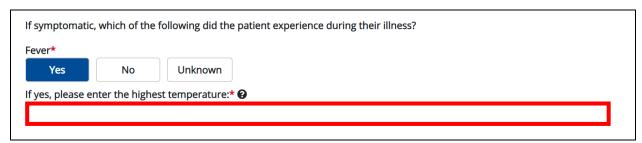
- 3. Enter the **Onset Date** for the symptoms.
- If the onset date is unknown, click the **Unknown** checkbox.



4. To report whether the patient had a fever during the illness, select the **appropriate answer** for the field: *Fever*.



• If **Yes** is selected, the subsequent field is enabled. Enter the **patient's highest temperature** in the subsequent textbox: *If yes, please enter the highest temperature*.



#### Vaccine Preventable Diseases Case Report: Smallpox Quick Reference Guide



5. To report the patient had diarrhea during the illness, select the **appropriate answer** for the field: *Diarrhea* (>3 loose stools/24hr period).



• If **Yes** is selected, the subsequent field is enabled. Enter the **number of days with diarrhea** in the subsequent textbox: *If yes, please enter number of days with diarrhea*.



6. Select the **appropriate answers** for the following fields to indicate the symptoms the patient experienced during illness:



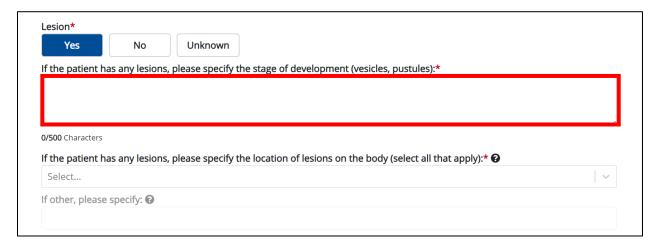
7. To report the patient had lesions during the illness, select the **appropriate answer** for the field: *Lesion*.



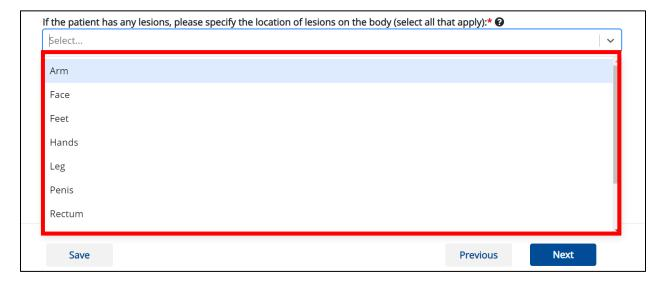
# Vaccine Preventable Diseases Case Report: Smallpox Quick Reference Guide




• If **Yes** is selected, the subsequent field is enabled. Enter the **lesion's stage of development** in the subsequent textbox: *If the patient has any lesions, please specify the stage of development (vesicles, pustules).* 



• Select the **appropriate answer(s)** for the field: *If the patient has any lesions, please specify the locations on the body. Please select all that apply.* 



• If *Other* is selected from the dropdown menu, the subsequent field is enabled. You must enter the **location of lesions on the body** in the subsequent textbox: *If other, please specify*.




# Vaccine Preventable Diseases Case Report: Smallpox Quick Reference Guide



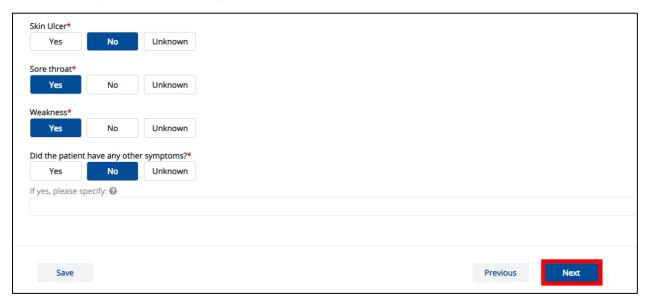
8. To report additional symptoms not listed on the screen, select the **appropriate answer** for the field: *Did the patient have any other symptoms*?



• If **Yes** is selected, the subsequent field is enabled. Enter the **patient's other symptoms** in the subsequent textbox: *If yes, please specify*.



9. Once complete, click **Next** to proceed to the **Additional Information** screen.



**Please Note:** From this point forward, the workflow screens are the same as other Vaccine Preventable Diseases. For more information, please review the <u>Direct Data Entry for Case</u> <u>Reports: Vectorborne Diseases User Guide</u>.



## 3 Technical Support

#### **Toll-Free Telephone Support**

For questions and assistance regarding the ePartnerViewer, please call 1 (800) 633-6283.

#### **Email Support**

To submit questions or request support regarding the ePartnerViewer, please email <a href="mailto:KHIESupport@ky.gov">KHIESupport@ky.gov</a>.

**Please Note**: To seek assistance or log issues, you can use the **Support Tab** located in the blue navigation bar at the top of the screen in the ePartnerViewer.

